

FINAL EXAM, VERSION 3
CSci 127: Introduction to Computer Science
Hunter College, City University of New York

20 December 2017

Answer Key:

1. (a) What will the following Python code print:

```
flist = "speech,worship,want,fear,fdr"
freedoms = flist.split(",")
pres = freedoms[-1]
print(pres.upper())
num = flist.count(",")
print(num, "Freedoms")
for i in range(0,4):
    if i < 2:
        print("\tof", end=" ")
    else:
        print("\tfrom", end=" ")
    print(freedoms[i])
```

Answer Key:

```
FDR
4 Freedoms
of speech
of worship
from want
from fear
```

- (b) Consider the following shell commands:

```
$ ls
hw1.py    hw2.py    hw3.py    turtle.py
```

- i. What is the output for:

```
$ mv t*.py mock.py
$ mkdir programs
$ ls
```

Answer Key:

```
hw1.py    hw2.py    hw3.py    mock.py    programs/
```

ii. What is the output for:

```
$ cp hw1.py t.py
$ mv hw*.py programs
$ ls
```

Answer Key:

```
mock.py    programs/ t.py
```

2. (a) Fill in the missing values in the table:

Decimal	Binary	Hexadecimal
3	Answer Key: 11	3
Answer Key: 6	110	6
Answer Key: 11	1011	B
33	100001	Answer Key: 21
254	11111110	Answer Key: FE

(b) Fill in the code below to make an image in which a pixel is red if it has an entry of 0 in the array `elevations`. Otherwise, the pixel should be colored blue.

```
# Takes elevation data of NYC and displays coastlines
import numpy as np
import matplotlib.pyplot as plt
```

```
elevations = np.loadtxt('elevationsNYC.txt')
#Base image size on shape (dimensions) of the elevations:
mapShape = elevations.shape + (3,)
floodMap = np.zeros(mapShape)

for row in range(mapShape[0]):
    for col in range(mapShape[1]):
```

Answer Key:

```
        if elevations[row,col] == 0:
            #Coastline:
            floodMap[row,col,0] = 1.0      #Set the red channel to 100%
        else:
            #Everyone else
            floodMap[row,col,2] = 1.0      #Set the blue channel to 100%

#Save the image:
plt.imshow('floodMap.png', floodMap)
```

3. (a) What is the value (True/False) of out:

```
    in1 = False
i. in2 = True
    out = in1 and in2
```

Answer Key:

```
out = False
```

```
    in1 = False
ii. in2 = False
    out = in1 or (in2 or not in1)
```

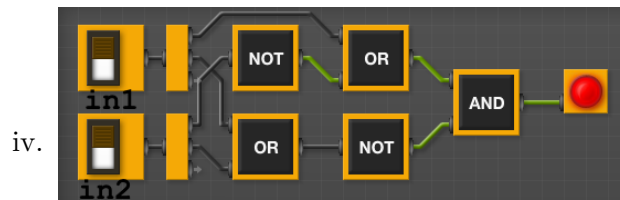
Answer Key:

```
out = False
```

```
    in1 = True
    in2 = True
iii. in3 = (in1 or in2)
    out = in1 and not in3
```

Answer Key:

```
out = False
```



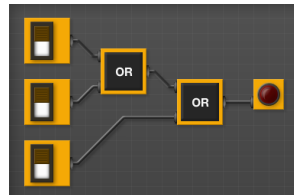
in1 = False

in2 = True

Answer Key:

out = False

- (b) Design a circuit that takes three inputs and returns true when one or more of the inputs are true. Otherwise if returns false.



Answer Key:

4. (a) Draw the output of the program:
- ```

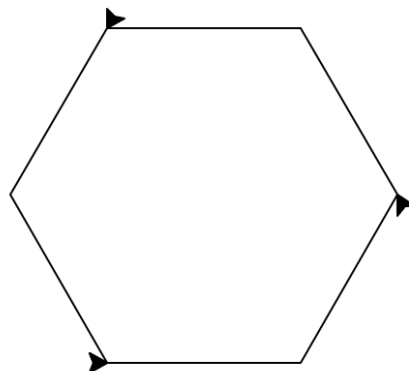
#turtle mystery
import turtle

```

```

tess = turtle.Turtle()
for i in range(6):
 if i%2 == 0:
 tess.stamp()
 tess.forward(100)
 tess.left(60)

```



**Answer Key:**

- (b) What is the output:

```
#Another mystery program...
```

```
#mystery
```

```
def shift(num):
```

```
 num = num + 1
```

```
 if num > ord('z'):
```

```
 num = ord('a')
```

```
 return chr(num)
```

i. When the user enters: 'h'?

**Answer Key:** Output is: i

```
def enigma(letters):
```

```
 mess = ""
```

```
 for l in letters:
```

```
 n = ord(l)
```

```
 c = shift(n)
```

```
 mess = mess + c
```

```
 return mess
```

ii. When the user enters: 'ktu'?

**Answer Key:** Output is: luv

```
word = input("Enter a word: ")
```

```
s = enigma(word)
```

```
print("Output is:", s)
```

**Answer Key:** Output is: python

iii. When the user enters: 'oxsgnm'?

5. Write a **complete Python program** that will read:

- prompt the user for the name of a CSV file,
- prompt the user for the name of a column in that CSV file, and
- print out the minimum value and average of the column.

**Answer Key:**

```
#Computes average and standard deviation of inputted column
```

```
import pandas as pd
```

```
fileName = input('Enter file name: ')
```

```
colName = input('Enter column name: ')
```

```
df = pd.read_csv(fileName)
```

```
m = df[colName].min()
```

```
M = df[colName].mean()
```

```
print("Minimum is ", m)
```

```
print("Maximium is ", M)
```

6. Write a **complete Python program** that asks the user for the name of a .png (image) file and displays the upper right quarter of the image.

For example if the image is `hunterLogo.png` (left), the displayed image would be (right):

**Answer Key:**

```
#Name: CSci 127 Teaching Staff
#Date: Fall 2017
#This program loads an image, displays it, and then creates and displays
a new image that is only the lower left corner.

#Import the packages for images and arrays:
import matplotlib.pyplot as plt
import numpy as np

inF = input('Enter file name: ')
img = plt.imread(inF) #Read in image from inF

height = img.shape[0] #Get height
width = img.shape[1] #Get width
print(height,width)

img2 = img[:height/2, width/2:] #Crop to lower left corner

plt.imshow(img2) #Load our new image into pyplot
plt.show() #Show the image (waits until closed to continue)
```

7. Complete the following Python program, which creates a turtle, prompts the user for a string, and then controls the turtles actions:

- 'F': moves the turtle forward
- 'L': turns the turtle 90 degrees to the left
- 'R': turns the turtle 90 degrees to the right

That is, write the functions `setUp()`, `getInput()`, and `doAction()`:

```
import turtle
def main():
 t = setUp() #creates a green turtle
 s = getInput() #get string from user
```

```

 for action in s:
 doAction(t,action) #Do 'F', 'L', or 'R'

if __name__ == "__main__":
 main()

```

**Answer Key:**

```

import turtle

def setUp():
 tess = turtle.Turtle()
 tess.shape("turtle")
 return(tess)

def getInput():
 commands = input("Please enter a command string: ")
 return(commands)

def doAction(tess, ch):
 #perform action indicated by the character
 if ch == 'F': #move forward
 tess.forward(50)
 elif ch == 'L': #turn left
 tess.left(90)
 elif ch == 'R': #turn right
 tess.right(90)
 else: #for any other character, print an error message
 print("Error: do not know the command:", c)

def main():
 t = setUp() #creates a green turtle
 s = getInput() #get string from user
 for action in s:
 doAction(t,action) #Do 'F', 'L', or 'R'

if __name__ == "__main__":
 main()

```

8. (a) What are the values of register, \$s0, and output for the run of this MIPS program:

```

#Set up counters:
ADDI $s0, $zero, 3
ADDI $s1, $zero, 1
AGAIN: ADDI $sp, $sp, -3
ADDI $t0, $zero, 72 # H
SB $t0, 0($sp)

```

```
ADDI $t0, $zero, 105 # i
SB $t0, 1($sp)
ADDI $t0, $zero, 0 # (null)
SB $t0, 2($sp)
ADDI $v0, $zero, 50 #50 is for printing message
ADDI $a0, $sp, 0
syscall
SUB $s0, $s0, $s1
BEQ $s0, $zero, AGAIN
```

**Answer Key: Values of \$s0:**

3  
2  
1  
0

**Answer Key: Output:**

Hi  
Hi  
Hi

(b) Write a MIPS program that prints the letter 'H' 10 times:

**Answer Key:**

```
#Set up counters:
ADDI $s0, $zero, 10
ADDI $s1, $zero, 1
AGAIN: ADDI $sp, $sp, -2
ADDI $t0, $zero, 72 # H
SB $t0, 0($sp)
ADDI $t0, $zero, 0 # (null)
SB $t0, 1($sp)
ADDI $v0, $zero, 50 #50 is for printing message
ADDI $a0, $sp, 0
syscall
SUB $s0, $s0, $s1
BEQ $s0, $zero, AGAIN
```

9. What is the output of the following C++ programs?



```
//Neil deGrasse Tyson
#include <iostream>
using namespace std;
int main()
(a) {
 cout << "There is no greater";
 cout << "education\n than one";
 cout << "that is self-driven\n";
}
```

**Answer Key:**

There is no greater education  
than one that is self-driven.

```
//Mystery C++, #2
#include <iostream>
using namespace std;
int main()
{
(b) int count = 3;
 while (count <= 25) {
 cout << count;
 count = count * 2;
 }
}
```

**Answer Key:**

361224

```
//Mystery C++, #3
#include <iostream>
using namespace std;
int main()
{
(c) for (int i = 0; i < 5; i++) {
 for (int j = 5; j > i; j--) {
 if (i % 2 == 0)
 cout << "+";
 else
 cout << "-";
 }
 cout << endl;
 }
}
```

**Answer Key:**

```
+++++

+++
--
+
```

10. (a) Write a **complete Python program** that prompts the user to enter a string. If the user enters an empty string, your program should continue prompting the user for a new string until they enter a non-empty string. Your program should then print out the string entered.

**Answer Key:**

```
#Asks for string, with input checking:
s = ""
while s == "":
 s = input('Enter a non-empty string: ')

print("You entered", s)
```

- (b) Write a **complete C++ program** that asks the user for a number and prints “Negative” if the number entered is less than 0, “Zero” if it equals 0, and “Positive” otherwise.

**Answer Key:**

```
//Checks input for positive number
#include <iostream>
using namespace std;
int main()
{
 cout << "Please enter number: ";
 int num = 0;
 cin >> num;
 if (num < 0)
 cout << "Negative\n";
 else if (num == 0)
 cout << "Zero\n";
 else
 cout << "Positive";
 return 0;
}
```