Answer Key: CMP 230 Final Exam, Version 1, Spring 2014

1. What will the following code print:

```
s = "FridaysSaturdaysSundays"
num = s.count("s")
days = s[:-1].split("s")
print("There are", num, "fun days in a week")
print("Two of them are",days[0], days[-1])
result = ""
for i in range(len(days[0])):
    if i > 2:
        result = result + days[0][i]
print("My favorite", result, "is Saturday.")
```

Answer Key:

There are 3 fun days in a week Two of them are Friday Sunday My favorite day is Saturday.

2. Define a Python function named calculate_tax which accepts one parameter, income, and returns the income tax. Income is taxed according to the following rule: the first \$200,000 is taxed at 25% and any remaining income is taxed at 50%. For example, calculate_tax(100000) should return $100,000 \times 0.25 = 25,000$, while calculate_tax(300000) should return $200,000 \times 0.25 + 100,000 \times 0.5 = 100,000$.

Answer Key:

```
def calculate_tax(income):
    if income < 200000:
        tax = income * .25
    else:
        tax = 200000 * .25 + (income - 200000) * .5
    return tax</pre>
```

3. Complete the following program. That is, write the functions getInputs(), countWord(), average(), and printSummary():

```
def main():
    fname, word = getInputs()
                                #get the file name and word to be searched
    infile = open(fname, "r")
                                #open the file for reading
    resultList = list()
                                #initialize result list to empty list
    for line in infile:
        num = countWord(line, word) #return the number of
                                    #times word occurs in line
        resultList.append(num)
    a = average(resultList)
                                #compute the average number of
                                #times word occurs per line
   printSummary(word, a)
                                #print the average (including explanation)
```

Answer Key:

```
def getInputs():
    fname = input('Enter file name: ')
    word = input('Enter word: ')
    return fname, word

def countWord(line, word):
    return (line.count(word))

def average(1):
    total = 0
    for i in 1:
        total = total + i
    return total/len(1)

def printSummary(word, a):
    print("The average number of times per line the word", word)
    print("occurs in the file is", a)
```

4. Given the following function definitions:

```
def bar(n):
    if n <= 8:
        return 1
    else:
        return 0

def foo(l):
    n = bar(1[-1])
    return 1[n]
    (a) What does foo([1,2,3,4]) return?</pre>
```

Answer Key: 2

(b) What does foo([1024,512,256,128]) return?

Answer Key: 1024

5. Given the following code:

```
file = open("numbers.txt")
total = 0
for line in file.readlines():
    for strnum in line.split(","):
        num = int(strnum)
        if num % 2 == 0:
            total = total + num
        print(total)
```

(a) What will the output be for this numbers.txt?

numbers.txt:	Answer Key:
1,2,3,4,5,6	2
	6
	12

(b) What will the output be for this numbers.txt?

numbers.txt:	A
123456	Answer Key:
	123456

6. Draw what will be displayed in the graphics window when the following program is executed. Remember to indicate the final position and direction of the turtle at the end of program. (The turtle always points to the right of the screen at the start of the program.)

Graphics Displayed: from turtle import * def mystery(t, n, d): for i in range(n): if d == 'r': t.right(360/n) else: t.left(360/n) t.forward(50) def draw(t, n): t.forward(100) mystery(t, n, 'r') mystery(t, n, 'l') t = Turtle() draw(t, 4)Answer Key:

7. Write a **program** that reads in a text file, **infile.txt**, and prints out the lines containing the phrase: The Amazing Spider Man (that is, the line must contain all four words in this order):

```
def main():
    infile = open("infile.txt","r")
    for l in infile:
        if l.find("The Amazing Spider Man") != -1:
            print(l)
    infile.close()
```

8. Write the python code for the algorithms below:

```
(a) find(st)
    set index to 0
    set location to -1
    set found to false
    while not found
        if st[index] equals ','
            set location to index
            set found to true
        increment index
    return location
```

```
Answer Key:
```

```
def find(st):
    index = 0
    location = -1
    found = False
    while not found
        if st[index] == ',':
            location = index
            found = True
            index = index + 1
        return location
(b) getSmaller(ls)
        for each item in ls
            if current item is less than first item in ls
            switch first item and current item in ls
```

```
Answer Key:
```

9. In the book, a racquetball program was designed. Modify the design to simulate games of another racquet sport, squash. Amateur squash scoring rules are slightly different than racquetball: if a player wins the rally (whether or not they were serving), that player earns a point ("point-a-rally" scoring (PARS)). (As in racquetball, if the player loses the rally, the player loses the serve.) The first player whose score is 11 and above and who is ahead by 2 wins. For example, if the score is 11-4, player A would win. But if the score is 11-10, play continues until one player is ahead by two.

Clearly mark your changes to the design below to create a squash simulation program:

```
# rball.py
from random import random
def main():
    printIntro()
    probA, probB, n = getInputs()
    winsA, winsB = simNGames(n, probA, probB)
    printSummary(winsA, winsB)
def simNGames(n, probA, probB):
    # Simulates n games of racquetball between players whose
    #
         abilities are represented by the probability of winning a serve.
    # Returns number of wins for A and B
    winsA = winsB = 0
    for i in range(n):
        scoreA, scoreB = simOneGame(probA, probB)
        if scoreA > scoreB:
            wins A = wins A + 1
        else:
            winsB = winsB + 1
    return winsA, winsB
def simOneGame(probA, probB):
    # Simulates a single game or racquetball between players whose
         abilities are represented by the probability of winning a serve.
    # Returns final scores for A and B
    serving = "A"
    scoreA = 0
    scoreB = 0
    while not gameOver(scoreA, scoreB):
        if serving == "A":
            if random() < probA:</pre>
                scoreA = scoreA + 1
            else:
                serving = "B"
        else:
            if random() < probB:</pre>
                scoreB = scoreB + 1
            else:
                serving = "A"
    return scoreA, scoreB
def gameOver(a, b):
    # a and b represent scores for a racquetball game
    # Returns True if the game is over, False otherwise.
    return a==15 or b==15
```

```
Answer Key:
```

```
from random import random
def main():
    printIntro()
    probA, probB, n = getInputs()
    winsA, winsB = simNGames(n, probA, probB)
```

```
printSummary(winsA, winsB)
def simNGames(n, probA, probB):
    # Simulates n games of racquetball between players whose
         abilities are represented by the probability of winning a serve.
    #
    # Returns number of wins for A and B
    winsA = winsB = 0
    for i in range(n):
        scoreA, scoreB = simOneGame(probA, probB)
        if scoreA > scoreB:
            wins A = wins A + 1
        else:
            winsB = winsB + 1
    return winsA, winsB
def simOneGame(probA, probB):
    # Simulates a single game or racquetball between players whose
    #
         abilities are represented by the probability of winning a serve.
    # Returns final scores for A and B
    serving = "A"
    scoreA = 0
    scoreB = 0
    while not gameOver(scoreA, scoreB):
        if serving == "A":
            if random() < probA:</pre>
                scoreA = scoreA + 1
            else:
                scoreB = scoreB + 1  # I added this line
                serving = "B"
        else:
            if random() < probB:</pre>
                scoreB = scoreB + 1
            else:
                scoreA = scoreA + 1 # I added this line
                serving = "A"
    return scoreA, scoreB
def gameOver(a, b):
    # a and b represent scores for a racquetball game
    # Returns True if the game is over, False otherwise.
    return (a >= 11 or b >= 11) and ( abs(a - b) >= 2 ) # I changed this line
```

10. (a) Write a complete class that keeps tracks of information about songs. Your class, Song should contain instance variables for the name, length, artist and composer, and should have a constructor method as well as a method that returns the length of the song. Answer Key:

```
class Song:
    __init__(self, name, length, artist, composer):
        self.name = name
        self.length = length
        self.artist = artist
        self.composer = composer
    getLength(self):
```

return self.length

(b) Write a function that takes as input a list of Songs, called mixTape, and returns the sum of the lengths of the songs in the list:

def tapeLength(mixTape):

```
def tapeLength(mixTape):
    total = 0
    for song in mixTape:
        total = total + song.getLength()
    return total
```

Answer Key: CMP 230 Final Exam, Version 2, Spring 2014

1. What will the following code print:

```
s = "marchxoctoberxjanuaryxaugustx"
num = s.count("x")
items = s[:-1].split("x")
result = ""
for item in items:
    print( item.capitalize() )
    result = result + item[0].upper()
print( (result[0:2] + "NTHS!! ") * 3, end="")
```

Answer Key:

March October January August MONTHS!! MONTHS!! MONTHS!!

2. Define a Python function named calculate_tax which accepts one parameter, income, and returns the income tax. Income is taxed according to the following rule: the first \$100,000 is taxed at 25% and any remaining income is taxed at 50%. For example, calculate_tax(80000) should return 80,000 × 0.25 = 20,000, while calculate_tax(200000) should return 100,000 × 0.25 + 100,000 × 0.5 = 75,000.

Answer Key:

```
def calculate_tax(income):
    if income < 100000:
        tax = income * .25
    else:
        tax = 100000 * .25 + (income - 100000) * .5
    return tax</pre>
```

3. Complete the following program that is, write the functions getInputs(), countAs(), average(1), and printSummary(a):

<pre>def main(): fname = ge infile = o resultList</pre>	open(fname, "r")	<pre>#get the file name #open the file for #initialize result</pre>	
		#return the number	of 'a' and 'A' in line
a = averag	ge(resultList)	<pre>#compute the avera #times 'a' or 'A'</pre>	0
printSumma	ary(a)		(including explanation)

Answer Key:

```
def getInputs():
    fname = input('Enter file name: ')
    return fname

def countAs(line):
    return (line.count('A')+line.count('a'))

def average(1):
    total = 0
    for i in 1:
        total = total + i
    return total/len(1)

def printSummary(a):
    print("The average number 'A' or 'a' per line")
    print("in the file is", a)
```

4. Given the following function definitions:

```
def bar(n):
    if n >= 32:
        return 2
    else:
        return 1
```

def foo(1):
 n = bar(1[2])
 return 1[n]

(a) What does foo([1,2,3,4]) return?

Answer Key: 3

(b) What does foo([1024,512,256,128]) return?

Answer Key: 512

5. Given the following code:

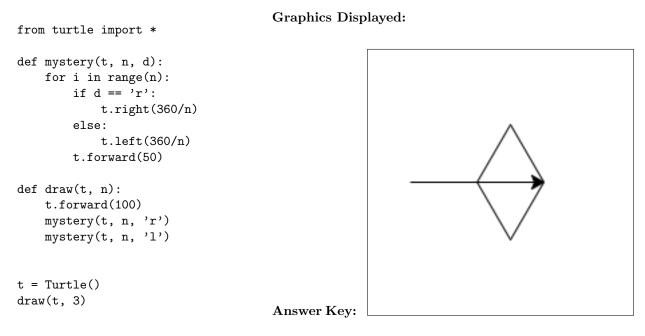
```
file = open("numbers.txt")
total = 0
for line in file.readlines():
    for strnum in line.split(","):
        num = int(strnum)
        if num % 2 == 0:
            total = total + num
        print(total)
```

(a) What will the output be for this numbers.txt?

numbers.txt:	Answer Key:
10,11,12,13,14	10
,,,,	22
	36

(b) What wi	ill the output be for this numbers.txt?	
number	rs.txt:	
1011121	314	Answer Key:
		1011121314

6. Draw what would be displayed in the graphics window when the following program is executed. Remember to indicate the final position and direction of the turtle at the end of program. (The turtle always points to the right of the screen at the start of the program.)



7. Write a **program** that reads in a text file, **infile.txt**, and replace each line with the word Awesome (that is, every line of the **infile.txt** should be Awesome), then prints out the total number of lines in the file.

```
def main():
    infile = open("infile.txt","r")
    lines = infile.readlines()
    numLines = len(lines)
    infile.close()
    outfile = open("infile.txt","w")
    for i in range(numLines):
        print("Awesome",file=outfile)
    print(numLines)
    outfile.close()
```

8. Write the python code for the algorithms below:

```
(a) find(st)
    set index to (length of st) - 1
    set location to -1
    set found to false
    while not found
        if st[index] equals ','
            set location to index
            set found to True
        decrement index
    return location
```

```
Answer Key:
```

```
def find(st):
    index = len(st) - 1
    location = -1
    found = False
    while not found
        if st[index] == ',':
             location = index
             found = True
             index = index - 1
        return location
(b) getBigger(ls)
        for each item in ls
             if current item is greater than first item in ls
                 switch first item and current item in ls
```

```
Answer Key:
```

```
def getBigger(ls):
    for i in range(len(ls)-1):
        if ls[i] > ls[0]:
            ls[i],ls[0] = ls[0],ls[i]
```

9. In the book, a racquetball program was designed. Modify the design to simulate games of volleyball. Volleyball scoring rules are slightly different than racquetball: if a player wins the rally (whether or not they were serving), that player earns a point ("point-a-rally" scoring (PARS)). (As in racquetball,

if the player loses the rally, the player loses the serve.) The first player whose score is 25 and above and who is ahead by 2 wins. For example, if the score is 25-4, player A would win. But if the score is 25-24, play continues until one player is ahead by two.

Clearly mark your changes to the design below to create a volleyball simulation program:

```
# rball.py
from random import random
def main():
    printIntro()
    probA, probB, n = getInputs()
    winsA, winsB = simNGames(n, probA, probB)
    printSummary(winsA, winsB)
def simNGames(n, probA, probB):
    # Simulates n games of racquetball between players whose
         abilities are represented by the probability of winning a serve.
    #
    # Returns number of wins for A and B
    winsA = winsB = 0
    for i in range(n):
        scoreA, scoreB = simOneGame(probA, probB)
        if scoreA > scoreB:
            winsA = winsA + 1
        else:
            winsB = winsB + 1
    return winsA, winsB
def simOneGame(probA, probB):
    # Simulates a single game or racquetball between players whose
         abilities are represented by the probability of winning a serve.
    # Returns final scores for A and B
    serving = "A"
    scoreA = 0
    scoreB = 0
    while not gameOver(scoreA, scoreB):
        if serving == "A":
            if random() < probA:</pre>
                scoreA = scoreA + 1
            else:
                serving = "B"
        else:
            if random() < probB:</pre>
                scoreB = scoreB + 1
            else:
                serving = "A"
    return scoreA, scoreB
def gameOver(a, b):
    # a and b represent scores for a racquetball game
    # Returns True if the game is over, False otherwise.
    return a==15 or b==15
```

```
from random import random
def main():
   printIntro()
   probA, probB, n = getInputs()
    winsA, winsB = simNGames(n, probA, probB)
   printSummary(winsA, winsB)
def simNGames(n, probA, probB):
    # Simulates n games of racquetball between players whose
         abilities are represented by the probability of winning a serve.
    # Returns number of wins for A and B
    winsA = winsB = 0
    for i in range(n):
        scoreA, scoreB = simOneGame(probA, probB)
        if scoreA > scoreB:
            wins A = wins A + 1
        else:
            winsB = winsB + 1
   return winsA, winsB
def simOneGame(probA, probB):
    # Simulates a single game or racquetball between players whose
    #
         abilities are represented by the probability of winning a serve.
    # Returns final scores for A and B
    serving = "A"
    scoreA = 0
    scoreB = 0
    while not gameOver(scoreA, scoreB):
        if serving == "A":
            if random() < probA:</pre>
                scoreA = scoreA + 1
            else:
                scoreB = scoreB + 1 # I added this line
                serving = "B"
        else:
            if random() < probB:</pre>
                scoreB = scoreB + 1
            else:
                scoreA = scoreA + 1 # I added this line
                serving = "A"
   return scoreA, scoreB
def gameOver(a, b):
   # a and b represent scores for a racquetball game
    # Returns True if the game is over, False otherwise.
   return (a >= 25 or b >= 25) and ( abs(a - b) >= 2 ) # I changed this line
```

(a) Write a complete class that keeps tracks of information about movies. Your class, Movie should contain instance variables for the name, length, studio and director, and should have a constructor method as well as a method that returns the length of the movie.

```
Answer Key:
class Movie:
__init__(self, name, length, studio, director):
```

```
self.name = name
self.length = length
self.studio = studio
self.director = director
getLength(self):
    return self.length
```

(b) Write a function that takes as input a list of Movies, called driveContents and returns the sum of the lengths of the movies in the list:

def viewLength(driveContents):

```
def viewLength(driveContents):
   total = 0
   for movie in driveContents:
        total = total + movie.getLength()
   return total
```

Answer Key: CMP 230 Final Exam, Version 3, Spring 2014

1. What will the following code print:

```
s = "history.biology.french.trigonometry.science."
num = s.count(".")
subjects = s[:-1].split(".")
print("There are", num, "important subjects in school.")
for item in subjects[:-1]:
    print("Don't know much about", item)
print("But I do know that I love computer " + subjects[4])
```

Answer Key:

```
There are 5 important subjects in school.
Don't know much about history
Don't know much about biology
Don't know much about french
Don't know much about trigonometry
But I do know that I love computer science
```

2. Define a Python function named calculate_tax which accepts one parameter, income, and returns the income tax. Income is taxed according to the following rule: the first \$50,000 is taxed at 10% and any remaining income is taxed at 20%. For example, calculate_tax(40000) should return 40,000 × 0.1 = 4,000, while calculate_tax(100000) should return 50,000 × 0.1 + 50,000 × 0.2 = 15,000.

Answer Key:

printSummary(m,M)

```
def calculate_tax(income):
    if income < 50000:
        tax = income * .10
    else:
        tax = 50000 * .10 + (income - 50000) * .20
    return tax</pre>
```

3. Complete the following program that is, write the functions getInputs(), countSpaces(), minMax(), and printSummary():

#print the min and max spaces (including explanation)

Answer Key:

```
def getInputs():
    fname = input('Enter file name: ')
    return fname

def countSpaces(line):
    return (line.count(' '))

def minMax(1):
    return min(1),max(1)

def printSummary(m,M):
    print("The minimum number of spaces per line is", m)
    print("The maximum number of spaces per line is", M)
```

4. Given the following function definitions:

```
def bar(n):
    if n < 8:
        return -1
    else:
        return n//2</pre>
```

- def foo(1):
 n = bar(1[3])
 return 2*n
- (a) What does foo([1,2,3,4]) return?

Answer Key: -2

(b) What does foo([1024,512,256,128]) return?

Answer Key: 128

5. Given the following code:

```
file = open("numbers.txt")
total = 0
for line in file.readlines():
    for strnum in line.split(","):
        num = int(strnum)
        if num % 2 == 0:
            print(num)
        total = total + num
print(total)
```

(a) What will the output be for this numbers.txt?

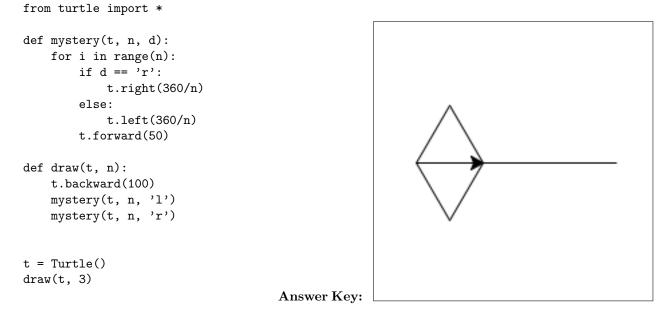
numbers.txt:	Answer Key:
1,2,3,4,5,6	2
	4
	6
	12

(b) What will the output be for this numbers.txt?

numbers.txt:	
123456	Answer Key:
123430	123456
	123456

6. Draw what would be displayed in the graphics window when the following program is executed. Remember to indicate the final position and direction of the turtle at the end of program. (The turtle always points to the right of the screen at the start of the program.)

Graphics Displayed:



7. Write a **program** that reads in a text file, infile.txt, and prints out each line surrounded by '-*-'.

```
def main():
    infile = open("infile.txt","r")
    lines = infile.readlines()
    for line in lines:
        print("-*-"+line[:-1]+"-*-")
    infile.close()
```

8. Write the python code for the algorithms below:

```
(a) find(st)
    set index to 0
    set location to -1
    set firstFound to false
    set notFound to true
    while notFound and index < length st
        if st[index] equals ',' and firstFound is false
            set firstFound to true
        otherwise, if st[index] equals ','
            set location to index
            set notFound to false
            increment index
        return location</pre>
```

```
Answer Key:
```

```
def find(st):
       index = 0
       location = -1
       firstFound = False
       notFound = True
       while notFound and index < len(st):
           if st[index] == ',' and firstFound == False:
               firstFound = True
           elif st[index] == ',':
               location = index
               notFound = False
           index = index + 1
       return location
(b) getBigger(ls)
       for each item in 1s
           if current item is greater than last item in ls
                switch last item and current item in 1s
```

```
Answer Key:
```

```
def getBigger(ls):
    for i in range(len(ls)-1):
        if ls[i] > ls[-1]:
            ls[i],ls[-1] = ls[-1],ls[i]
```

9. In the book, a racquetball program was designed. Modify the design to simulate games of another racquet sport, badminton. Badminton scoring rules are slightly different than racquetball: if a player

wins the rally (whether or not they were serving), that player earns a point ("point-a-rally" scoring (PARS)). (As in racquetball, if the player loses the rally, the player loses the serve.) The first player whose score is 21 and above and who is ahead by 2 wins. For example, if the score is 21-4, player A would win. But if the score is 21-20, play continues until one player is ahead by two.

Clearly mark your changes to the design below to create a badminton simulation program:

```
# rball.py
from random import random
def main():
    printIntro()
    probA, probB, n = getInputs()
    winsA, winsB = simNGames(n, probA, probB)
    printSummary(winsA, winsB)
def simNGames(n, probA, probB):
    # Simulates n games of racquetball between players whose
         abilities are represented by the probability of winning a serve.
    # Returns number of wins for A and B
    winsA = winsB = 0
    for i in range(n):
        scoreA, scoreB = simOneGame(probA, probB)
        if scoreA > scoreB:
            wins A = wins A + 1
        else:
            winsB = winsB + 1
    return winsA, winsB
def simOneGame(probA, probB):
    # Simulates a single game or racquetball between players whose
         abilities are represented by the probability of winning a serve.
    #
    # Returns final scores for A and B
    serving = "A"
    scoreA = 0
    scoreB = 0
    while not gameOver(scoreA, scoreB):
        if serving == "A":
            if random() < probA:</pre>
                scoreA = scoreA + 1
            else:
                serving = "B"
        else:
            if random() < probB:</pre>
                scoreB = scoreB + 1
            else:
                serving = "A"
    return scoreA, scoreB
def gameOver(a, b):
    # a and b represent scores for a racquetball game
    # Returns True if the game is over, False otherwise.
    return a==15 or b==15
```

```
from random import random
def main():
   printIntro()
   probA, probB, n = getInputs()
    winsA, winsB = simNGames(n, probA, probB)
   printSummary(winsA, winsB)
def simNGames(n, probA, probB):
    # Simulates n games of racquetball between players whose
         abilities are represented by the probability of winning a serve.
    # Returns number of wins for A and B
    winsA = winsB = 0
    for i in range(n):
        scoreA, scoreB = simOneGame(probA, probB)
        if scoreA > scoreB:
            wins A = wins A + 1
        else:
            winsB = winsB + 1
   return winsA, winsB
def simOneGame(probA, probB):
    # Simulates a single game or racquetball between players whose
    #
         abilities are represented by the probability of winning a serve.
    # Returns final scores for A and B
    serving = "A"
    scoreA = 0
    scoreB = 0
    while not gameOver(scoreA, scoreB):
        if serving == "A":
            if random() < probA:</pre>
                scoreA = scoreA + 1
            else:
                scoreB = scoreB + 1 # I added this line
                serving = "B"
        else:
            if random() < probB:</pre>
                scoreB = scoreB + 1
            else:
                scoreA = scoreA + 1 # I added this line
                serving = "A"
   return scoreA, scoreB
def gameOver(a, b):
   # a and b represent scores for a racquetball game
    # Returns True if the game is over, False otherwise.
   return (a >= 21 or b >= 21) and ( abs(a - b) >= 2 ) # I changed this line
```

10. (a) Write a complete class that keeps tracks of information about books. Your class, Book, should contain instance variables for the title, length, author and publisher, and should have a constructor method as well as a method that returns the length of the book.

```
Answer Key:
class Book:
    __init__(self, title, length, author, publisher):
```

```
self.title = title
self.length = length
self.author = author
self.publisher = publisher
getLength(self):
    return self.length
```

(b) Write a function that takes as input a list of Book, called library and returns the sum of the lengths of the books in the list:

def libraryPages(library):

```
def libraryPages(library):
    total = 0
    for book in library:
        total = total + book.getLength()
    return total
```

Answer Key: CMP 230 Final Exam, Version 4, Spring 2014

1. What will the following code print:

```
s = "omelettesporridgescerealspancakes"
num = s.count("s")
breakfast = s[:-1].split("s")
print("You have a choice of", num, "options:")
for item in breakfast:
    print(item.capitalize())
print("\nBut I need " + breakfast[0][1] + breakfast[1][1] + breakfast[2][2:4] + "!!!")
```

Answer Key:

```
You have a choice of 4 options:
Omelette
Porridge
Cereal
Pancake
```

But I need more!!!

2. Define a Python function named calculate_tax which accepts one parameter, income, and returns the income tax. Income is taxed according to the following rule: the first \$500,000 is taxed at 50% and any remaining income is taxed at 75%. For example, calculate_tax(400000) should return 400,000×0.5 = 200,000, while calculate_tax(600000) should return 500,000 × 0.5 + 100,000 × 0.75 = 325,000.

Answer Key:

printSummary(n)

```
def calculate_tax(income):
    if income < 500000:
        tax = income * .50
    else:
        tax = 500000 * .50 + (income - 500000) * .75
    return tax</pre>
```

3. Complete the following program that is, write the functions getInputs(), countSpaces(), calculate(), and printSummary():

#print the number of long lines (including explanation)

```
Answer Key:
```

```
def getInputs():
    fname = input('Enter file name: ')
    return fname

def countSpaces(line):
    return (line.count(' '))

def calculate(l):
    total = 0
    for i in l:
        if i > 5:
            total = total + 1
    return total

def printSummary(n):
    print("The number of long lines (more than 5 spaces)")
    print("is", n)
```

```
4. Given the following function definitions:
```

```
def bar(n):
    if n >= 8:
        return 8
    else:
        return n*2
```

```
def foo(1):
    n = bar(1[1])
    return n//2
```

(a) What does foo([1,2,3,4]) return?

Answer Key: 2

(b) What does foo([1024,512,256,128]) return?

Answer Key: 4

5. Given the following code:

```
file = open("numbers.txt")
total = 0
for line in file.readlines():
    for strnum in line.split(","):
        num = int(strnum)
        if num % 2 == 0:
            print(num)
            total = total + num
print(total)
```

(a) What will the output be for this numbers.txt?

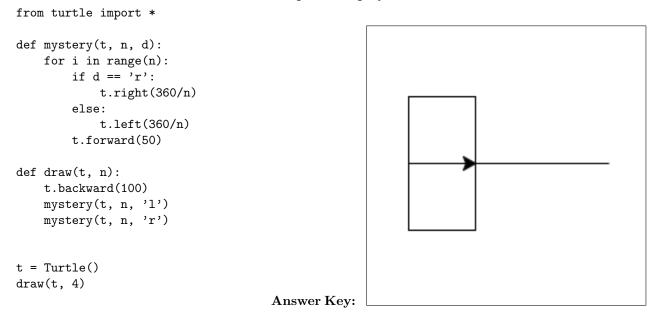
numbers.txt:	Answer Key:
5,6,7,8,9	6
	8
	14

(b) What will the output be for this numbers.txt?

numbers.txt:	Answer Key:
5	6
6	8
7	14
8	
9	

6. Draw what would be displayed in the graphics window when the following program is executed. Remember to indicate the final position and direction of the turtle at the end of program. (The turtle always points to the right of the screen at the start of the program.)

Graphics Displayed:



7. Write a **program** that reads in a text file, **infile.txt**, and prints out each line uppercase except for first character on each line. For example, "Hello World" should be printed out as "hELLO WORLD".

Answer Key:

```
def main():
    infile = open("infile.txt","r")
    lines = infile.readlines()
    for line in lines:
        print(line[0].lower()+line[1:-1].upper())
    infile.close()
```

8. Write the python code for the algorithms below:

```
(a) find(st)
    set index to (length of st) - 1
    set location to -1
    set firstFound to false
    set notFound and index > -1
        if st[index] equals ',' and firstFound is false
            set firstFound to true
        otherwise, if st[index] equals ','
            set location to index
            set notFound to false
        decrement index
    return location
```

```
def find(st):
       index = len(st) - 1
       location = -1
       firstFound = False
       notFound = True
       while notFound and index > -1:
           if st[index] == ',' and firstFound == False:
               firstFound = True
           elif st[index] == ',':
               location = index
               notFound = False
           index = index - 1
       return location
(b) getSmaller(ls)
       for each item in 1s
           if current item is smaller than last item in ls
               switch last item and current item in ls
```

```
Answer Key:
```

```
def getSmaller(ls):
    for i in range(len(ls)-1):
        if ls[i] < ls[-1]:
            ls[i],ls[-1] = ls[-1],ls[i]</pre>
```

9. In the book, a racquetball program was designed. Modify the design to simulate games of another racquet sport, table tennis ("ping pong"). Table tennis scoring rules are slightly different than racquetball: if a player wins the rally (whether or not they were serving), that player earns a point ("point-a-rally" scoring (PARS)). (As in racquetball, if the player loses the rally, the player loses the serve.) The first player whose score is 11 and above and who is ahead by 2 wins. For example, if the score is 11-4, player A would win. But if the score is 11-10, play continues until one player is ahead by two.

Clearly mark your changes to the design below to create a table tennis simulation program:

```
# rball.py
from random import random
def main():
   printIntro()
    probA, probB, n = getInputs()
    winsA, winsB = simNGames(n, probA, probB)
    printSummary(winsA, winsB)
def simNGames(n, probA, probB):
    # Simulates n games of racquetball between players whose
         abilities are represented by the probability of winning a serve.
    #
    # Returns number of wins for A and B
    winsA = winsB = 0
    for i in range(n):
        scoreA, scoreB = simOneGame(probA, probB)
        if scoreA > scoreB:
            wins A = wins A + 1
        else:
            winsB = winsB + 1
```

```
return winsA, winsB
def simOneGame(probA, probB):
    # Simulates a single game or racquetball between players whose
         abilities are represented by the probability of winning a serve.
    # Returns final scores for A and B
    serving = "A"
    scoreA = 0
    scoreB = 0
    while not gameOver(scoreA, scoreB):
        if serving == "A":
            if random() < probA:</pre>
                scoreA = scoreA + 1
            else:
                serving = "B"
        else:
            if random() < probB:</pre>
                scoreB = scoreB + 1
            else:
                serving = "A"
    return scoreA, scoreB
def gameOver(a, b):
    # a and b represent scores for a racquetball game
    # Returns True if the game is over, False otherwise.
    return a==15 or b==15
Answer Key:
from random import random
def main():
    printIntro()
    probA, probB, n = getInputs()
    winsA, winsB = simNGames(n, probA, probB)
    printSummary(winsA, winsB)
def simNGames(n, probA, probB):
    # Simulates n games of racquetball between players whose
         abilities are represented by the probability of winning a serve.
    # Returns number of wins for A and B
    winsA = winsB = 0
    for i in range(n):
        scoreA, scoreB = simOneGame(probA, probB)
        if scoreA > scoreB:
            wins A = wins A + 1
        else:
            winsB = winsB + 1
    return winsA, winsB
def simOneGame(probA, probB):
    # Simulates a single game or racquetball between players whose
         abilities are represented by the probability of winning a serve.
    #
    # Returns final scores for A and B
    serving = "A"
```

```
scoreA = 0
    scoreB = 0
    while not gameOver(scoreA, scoreB):
        if serving == "A":
            if random() < probA:</pre>
                scoreA = scoreA + 1
            else:
                scoreB = scoreB + 1  # I added this line
                serving = "B"
        else:
            if random() < probB:</pre>
                scoreB = scoreB + 1
            else:
                scoreA = scoreA + 1
                                       # I added this line
                serving = "A"
    return scoreA, scoreB
def gameOver(a, b):
    # a and b represent scores for a racquetball game
    # Returns True if the game is over, False otherwise.
    return (a >= 11 or b >= 11) and ( abs(a - b) >= 2 ) # I changed this line
```

10. (a) Write a complete class that keeps tracks of information about Olympic athletes. Your class, Athlete should contain instance variables for the name, numberOfMedals, country and sport, and should have a constructor method as well as a method that returns the number of medals for the athlete.

```
Answer Key:
```

```
class Athlete:
    __init__(self, name, numberOfMedals, country, sport):
        self.name = name
        self.numberOfMedals = numberOfMedals
        self.country = country
        self.sport = sport
    getNumberOfMedals(self):
```

```
return self.numberOfMedals
```

(b) Write a function that takes as input a list of Athletes, called team, and returns the sum of the number of the medals in the list:

```
def overallMedalCount(team):
```

```
def overallMedalCount(team):
   total = 0
   for athlete in team:
        total = total + athlete.getNumberOfMedals()
   return total
```